
FONDATION
GENEVE GENEVA
PLACE FINANCIAL
CENTER
FINANCIERE

ECONOMIC SURVEY RESULTS 2016-2017





Acknowledgements

The Geneva Financial Center carried out this Economic Survey according to the methodology used in previous years. The survey is sent to directors of banks and independent asset managers in Geneva every year in June. The results presented in the following pages reflect their analyses and perceptions. The survey provides long-term data and is therefore a useful tool to measure changes in opinion among financial intermediaries regarding business performance and the outlook for the Geneva financial center.

In view of the high percentages of respondants, we consider the survey to be representative of the sector as a whole.

We would like to extend our sincere thanks to all those who agreed to take part in the survey.

We also wish to thank

- The Swiss Association of Asset Managers (SAAM),
- The Organisme d'Autorégulation des Gérants de patrimoine (OAR-G),
- The Swiss Association of Independent Financial Advisors (SAIFA), and
- The Association Romande des Intermédiaires Financiers (ARIF),

for their assistance in contacting their respective members for the purpose of this survey.

Edouard Cuendet Director

Yves Mirabaud President

October 2016

Summary

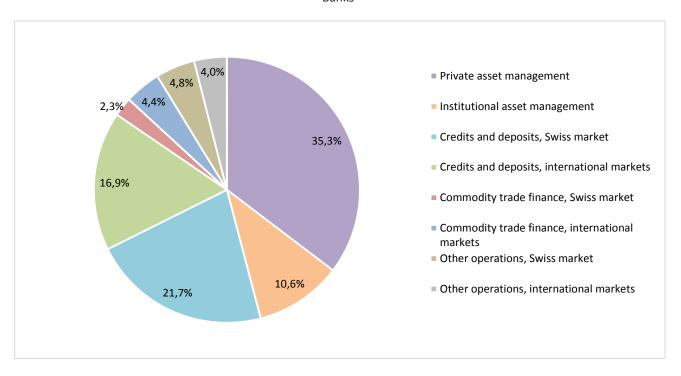
Compan	ies description	Page
Α	Main activities in Geneva	4
В	Ownership	5
Year-on-	year change, first semester 2016 vs. first semester 2015	
1	Operating income (EBIT)	6
2	Net profit	7
3 a	Labour costs (excluding non-wage costs)	8
3b	Non-wage costs	9
4	General operating expenses (excluding wages)	10
5	Number of employees	11
6a	Change in number of employees in Front office	12
6b	Change in number of employees in Corporate (general management, risk management, legal, etc.)	13
6c	Change in number of employees in Operations (excluding information technology)	14
6d	Change in number of employees in Information technology	15
7	In the area of wealth management, for your company, the first semester 2016 was	16
Question	ns specific to wealth management and institutional asset management	
8	Change in assets under management in CHF, 31.12.2015 to 30.6.2016	17
9	Main cause of change	18
10 a	Wealth management: overall change in net deposits, 31.12.2015 to 30.6.2016	19
10b	This change in assets was due primarily to clients residing	20
10 c	Wealth management: change in net deposits from outside Switzerland, by geographic area	21
11a	Would your business model change significantly if Switzerland did not obtain facilitated access to	
	European markets?	23
11b	If yes, which area of your company would this affect most?	24
Outlook	for 2016 full year vs. 2015	
12	Expected change in operating income (EBIT)	25
13	Expected change in net profit	26
14a	Expected change in labour costs (excluding non-wage costs)	27
14b	Expected change in non-wage costs	28
15	Expected change in general expenses (excluding wages)	29
16	Expected change in number of employees	30
17	For your company, 2016 overall is likely to be	31

Outlook for 2017 18 32 For your company, the year 2017 is likely to be 19 Expected change in net profit, 2017 vs. 2016 33 20 In 2017, your expect the number of employees in Geneva to 34 Framework conditions 21 In 2015, the attractiveness of the Geneva financial center for your clients 35 22 In 2015, the attractiveness of the Geneva financial center for the activities 36 23 If you relocated activities away from Geneva, which of the following financial centers would you consider moving to? 37 24 What impact do you expect the new standard for automatic exchange of information to have on your company? 38 25 What practical consequences would automatic exchange of information have on your company? 39 26 In your opinion, which of the following areas for action should the Geneva Financial Center prioritize? 40 27 Areas to prioritize at the Geneva cantonal level 41 28 Areas to prioritize at the national level 42 29 Which others areas for action should the Geneva Financial Center also prioritize? 43

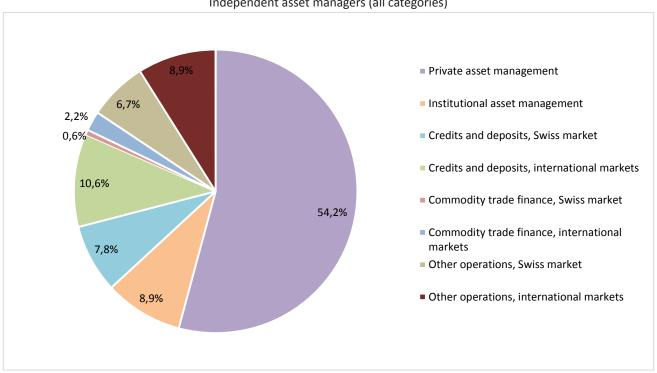
Companies description

A. Main activities in Geneva (more than one answer possible)

Banks




Independent asset managers (all categories)




Companies description

B. Ownership

Banks with 200 or more employees




Banks with 50 to 199 employees



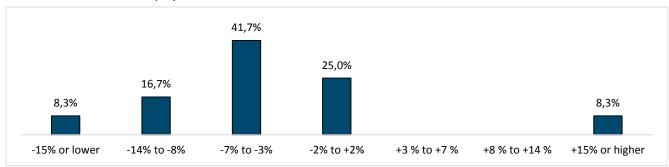
Banks with 1 to 49 employees



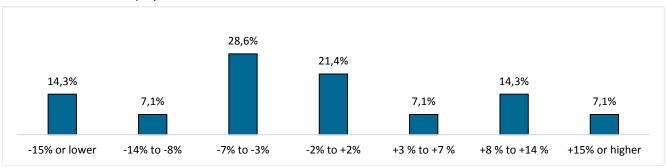


1. Operating income (EBIT)

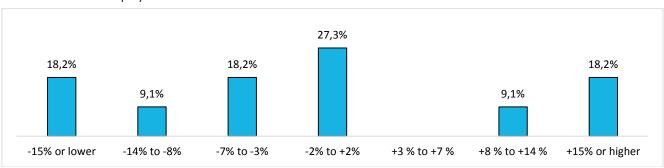
Banks with 200 or more employees

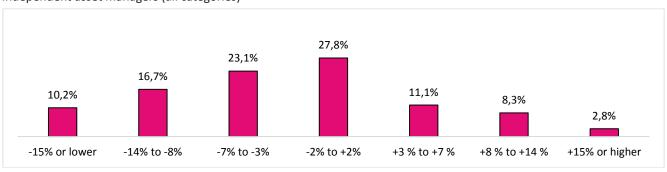


Banks with 50 to 199 employees



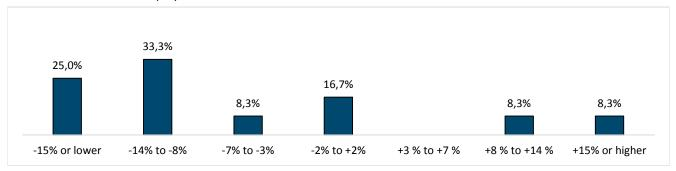
Banks with 1 to 49 employees



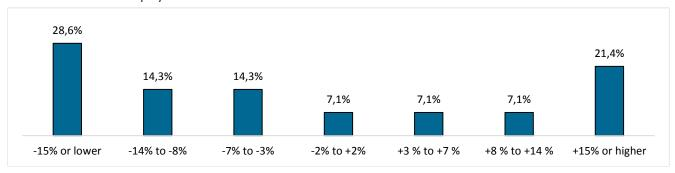


2. Net profit

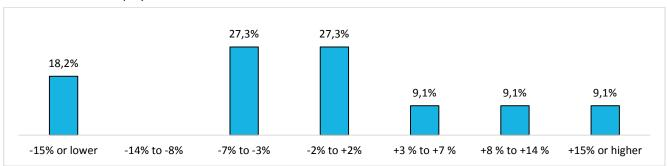
Banks with 200 or more employees

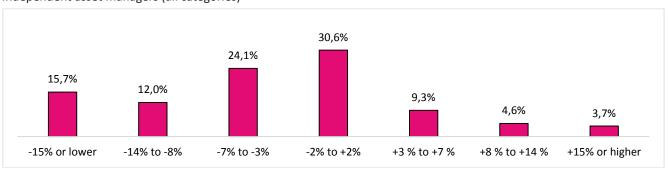


Banks with 50 to 199 employees



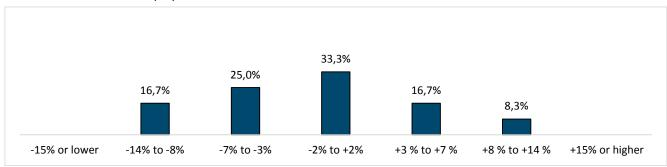
Banks with 1 to 49 employees



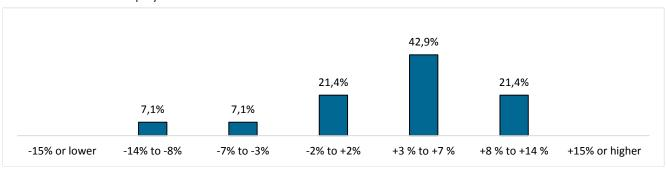


3a. Labour costs (excluding non-wage costs)

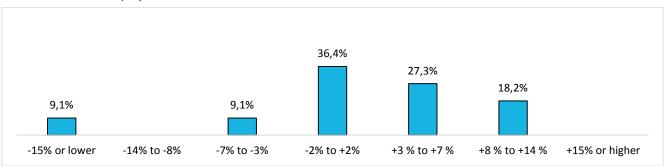
Banks with 200 or more employees

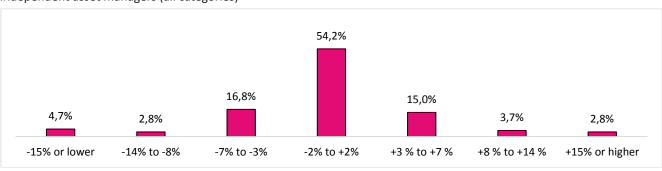


Banks with 50 to 199 employees



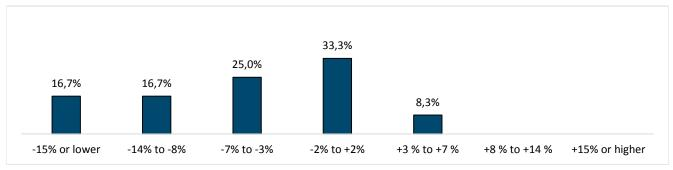
Banks with 1 to 49 employees



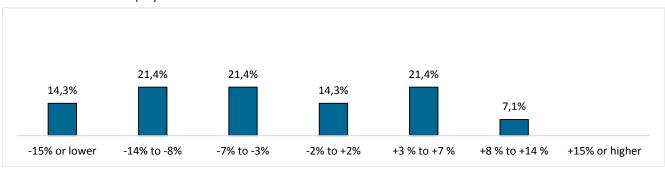


3b. Non-wage costs

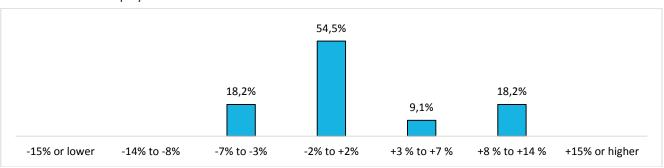
Banks with 200 or more employees

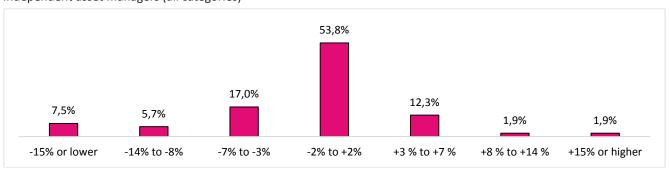


Banks with 50 to 199 employees



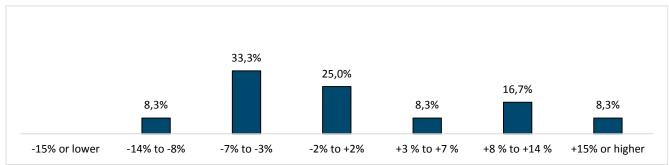
Banks with 1 to 49 employees



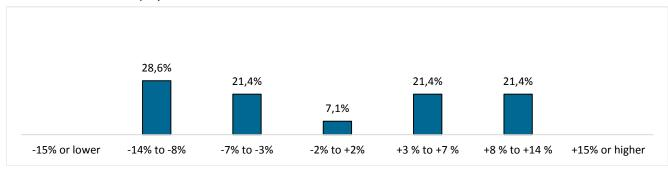


4. General operating expenses (excluding wages)

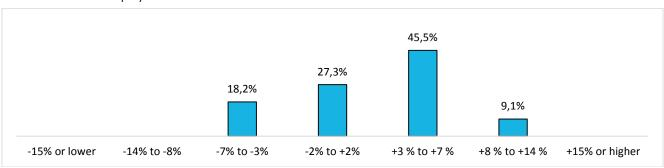
Banks with 200 or more employees

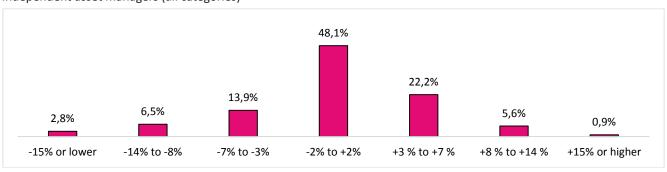


Banks with 50 to 199 employees



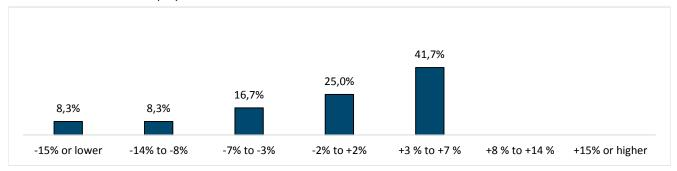
Banks with 1 to 49 employees



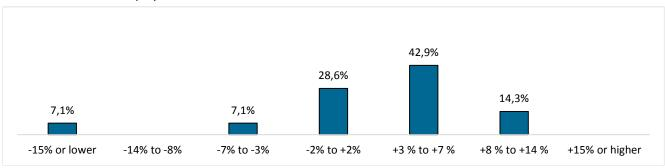


5. Number of employees

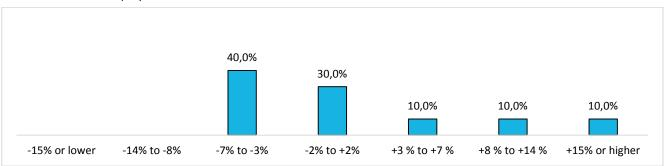
Banks with 200 or more employees

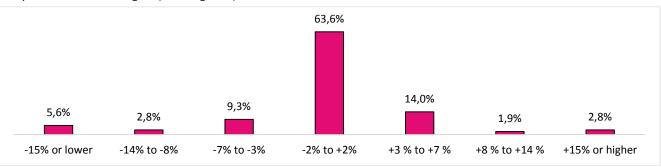


Banks with 50 to 199 employees



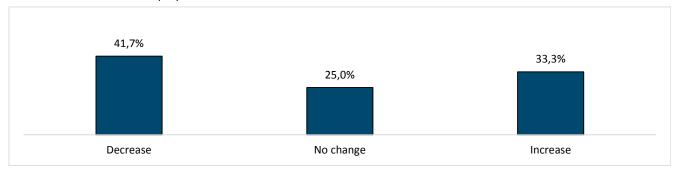
Banks with 1 to 49 employees



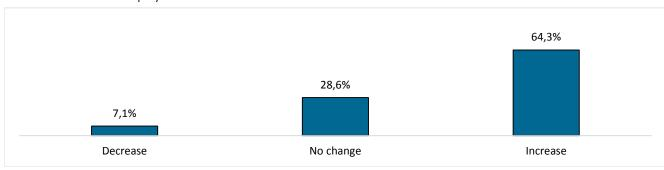


6a. Change in number of employees in Front office

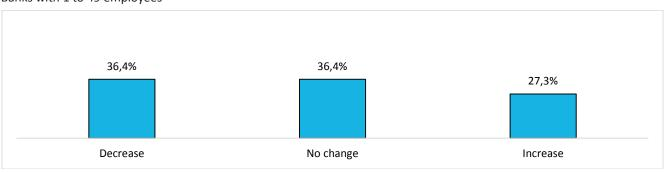
Banks with 200 or more employees

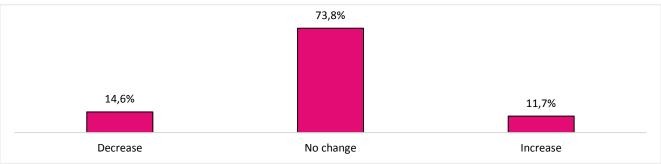


Banks with 50 to 199 employees



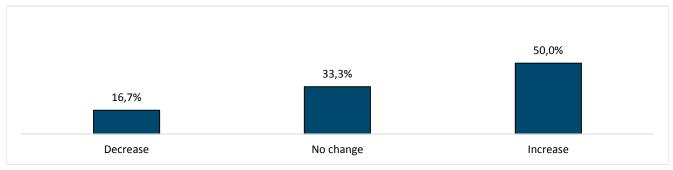
Banks with 1 to 49 employees



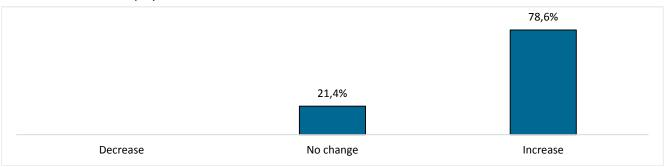


6b. Change in number of employees in Corporate (general management, risk management, legal, etc.)

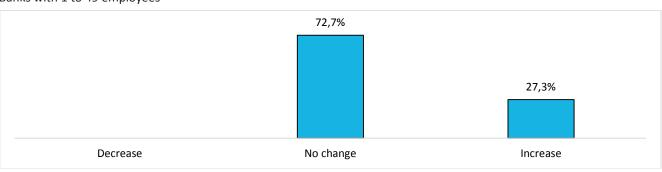
Banks with 200 or more employees

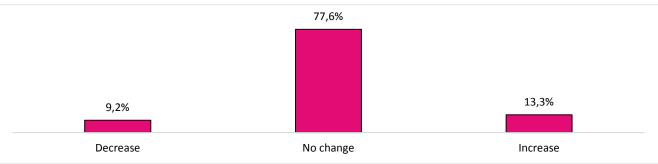


Banks with 50 to 199 employees



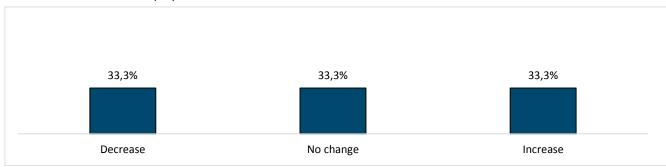
Banks with 1 to 49 employees



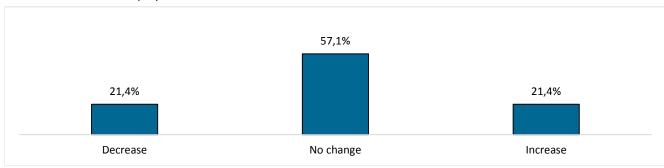


6c. Change in number of employees in Operations (excluding information technology)

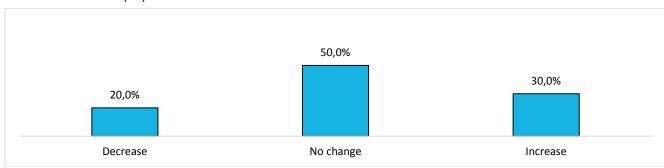
Banks with 200 or more employees

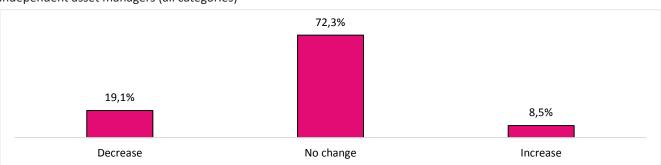


Banks with 50 to 199 employees



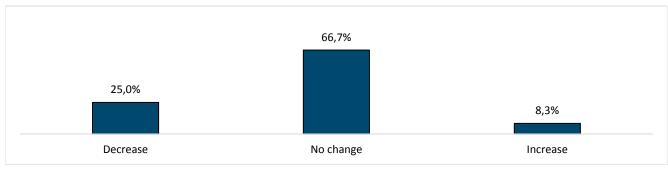
Banks with 1 to 49 employees



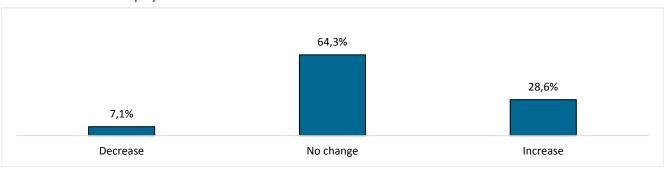


6d. Change in number of employees in Information technology

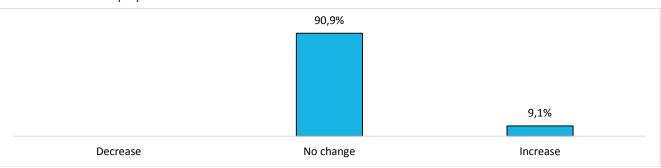
Banks with 200 or more employees

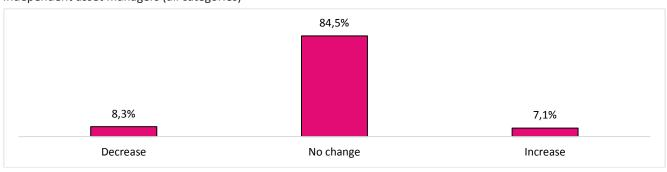


Banks with 50 to 199 employees



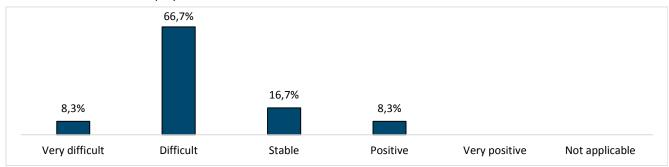
Banks with 1 to 49 employees



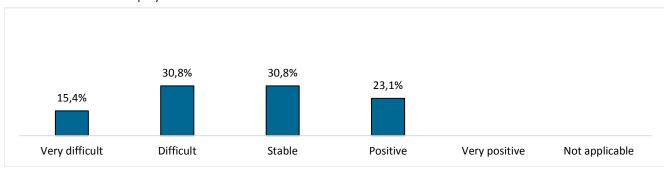


7. In the area of wealth management, for your company, the first semester 2016 was

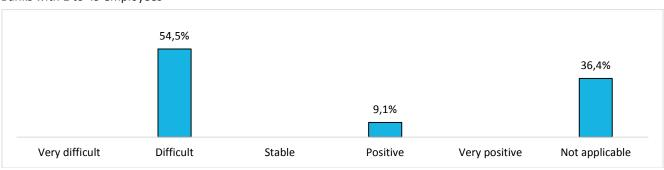
Banks with 200 or more employees

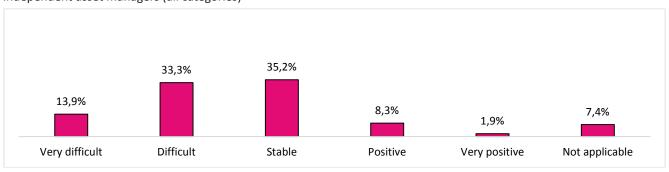


Banks with 50 to 199 employees



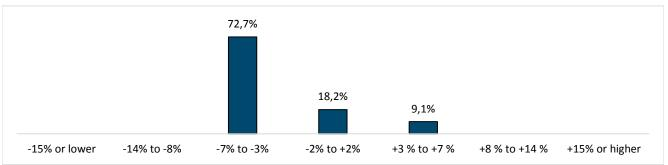
Banks with 1 to 49 employees



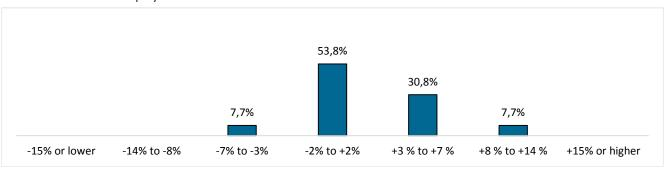


8. Change in assets under management in CHF, 31.12.2015 to 30.6.2016

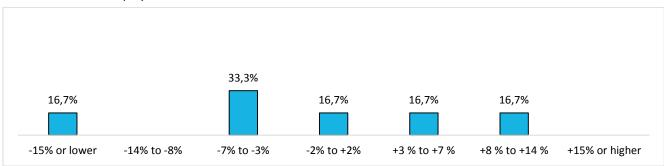
Banks with 200 or more employees

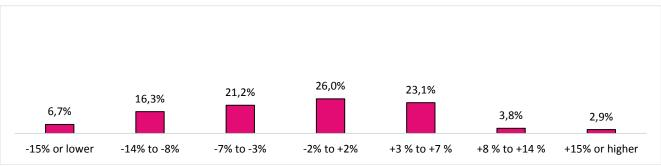


Banks with 50 to 199 employees



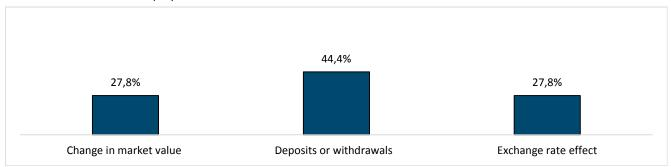
Banks with 1 to 49 employees



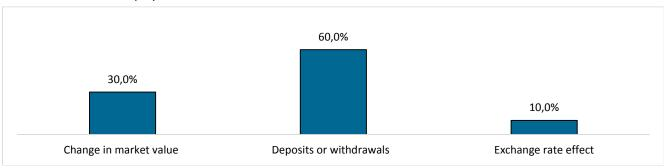


9. Main cause of change was (more than one answer possible)

Banks with 200 or more employees

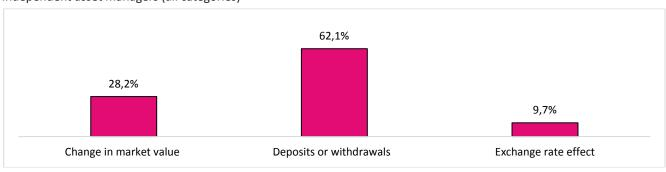


Banks with 50 to 199 employees



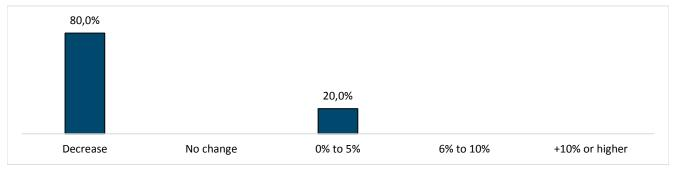
Banks with 1 to 49 employees



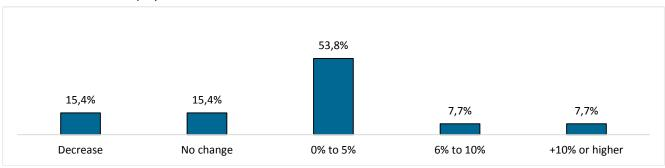


10a. Private asset management: overall change in net deposits, 31.12.2015 to 30.6.2016

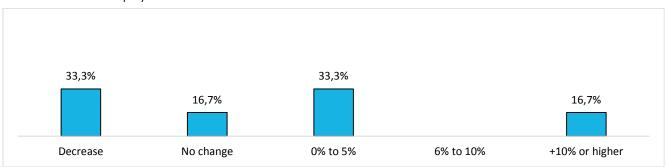
Banks with 200 or more employees

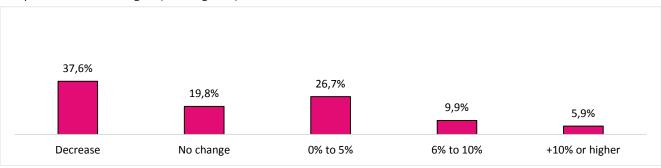


Banks with 50 to 199 employees




Banks with 1 to 49 employees






10b. This change in assets was due primarily to clients residing


Banks with 200 or more employees




Banks with 50 to 199 employees



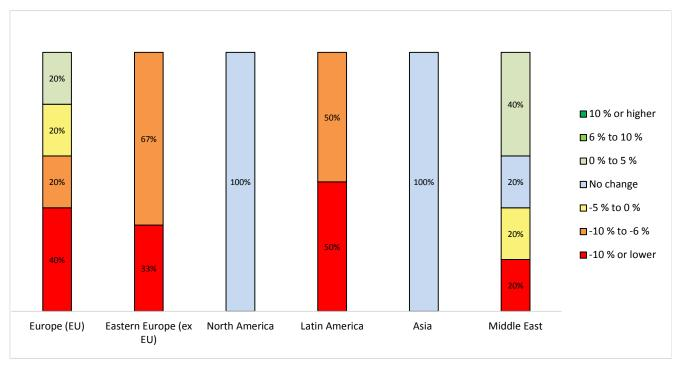
Banks with 1 to 49 employees



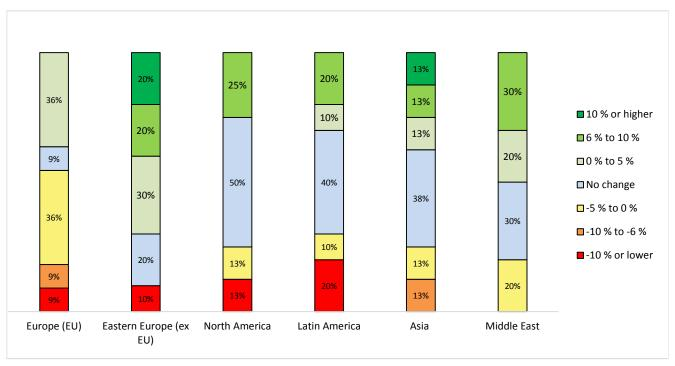


10c. Wealth management: change in net deposits from outside Switzerland, by geographic area

Banks with 200 or more employees

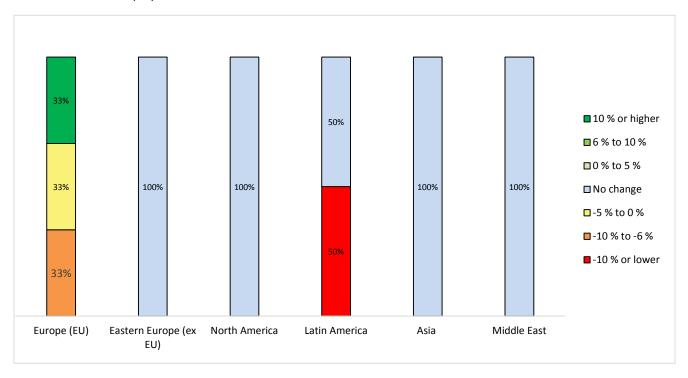


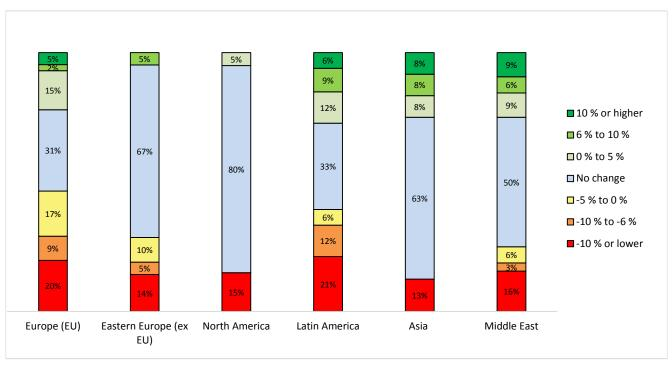
Banks with 50 to 199 employees



10c. Wealth management: change in net deposits from outside Switzerland, by geographic area


Banks with 1 to 49 employees






11a. Would your business model change significantly if Switzerland did not obtain facilitated access to European markets?

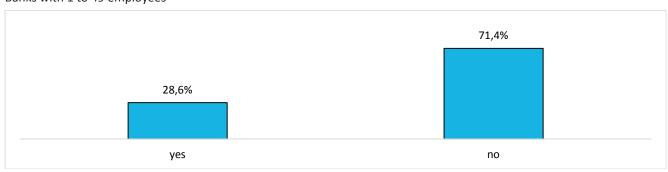
Banks with 200 or more employees

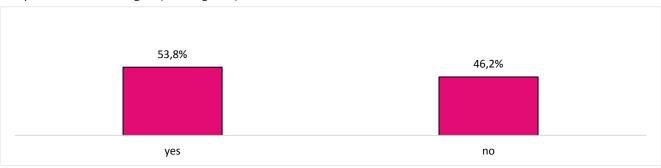


Banks with 50 to 199 employees




Banks with 1 to 49 employees






11b. If yes, which area of your company would this affect most?


Banks with 200 or more employees




Banks with 50 to 199 employees



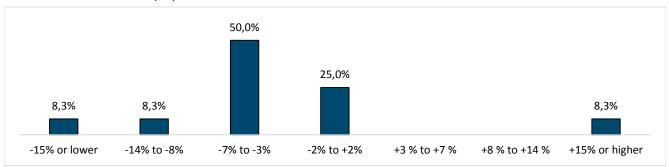
Banks with 1 to 49 employees



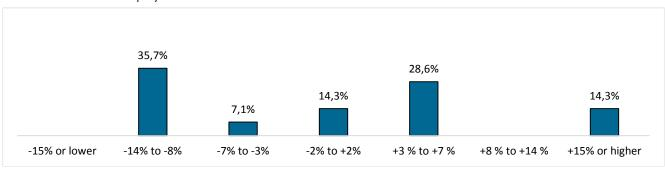


12. Expected change in operating income (EBIT)

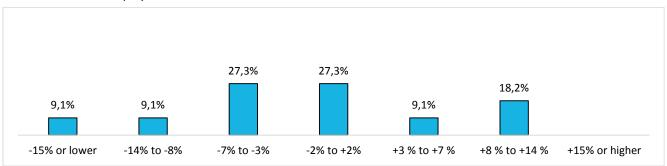
Banks with 200 or more employees

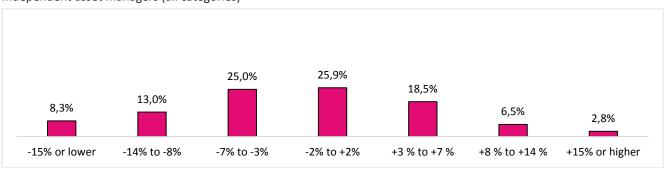


Banks with 50 to 199 employees



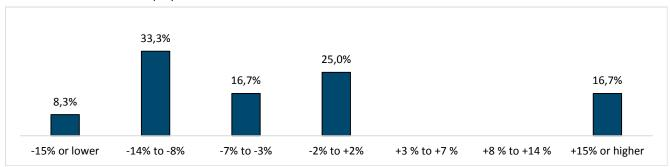
Banks with 1 to 49 employees



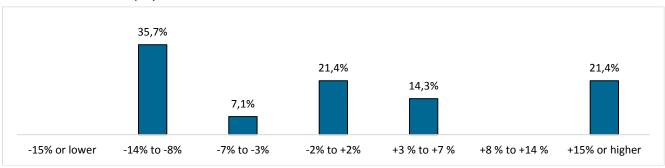


13. Expected change in net profit

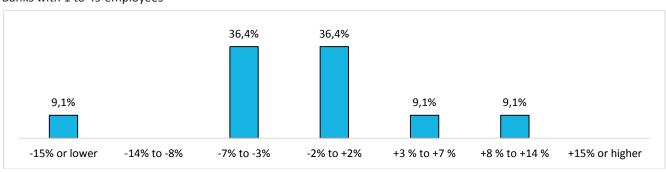
Banks with 200 or more employees

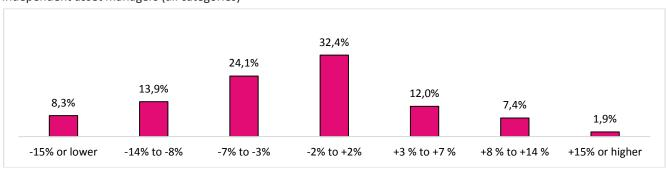


Banks with 50 to 199 employees



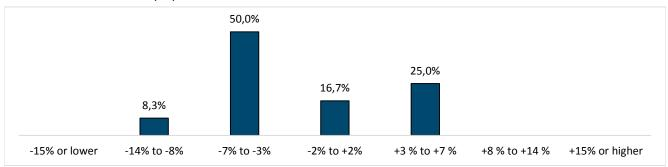
Banks with 1 to 49 employees



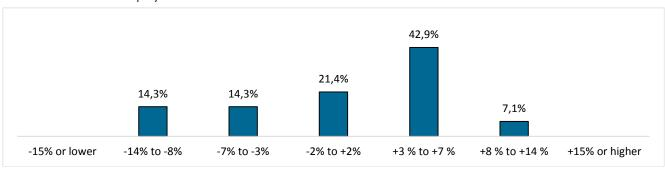


14a. Expected change in labour costs (excluding non-wage costs)

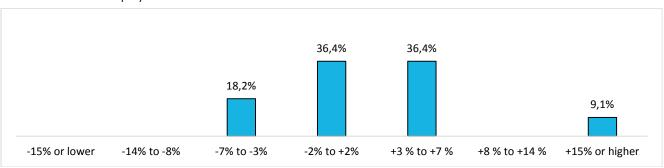
Banks with 200 or more employees

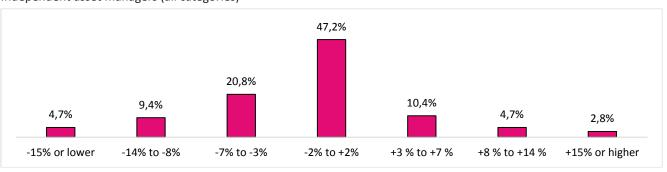


Banks with 50 to 199 employees



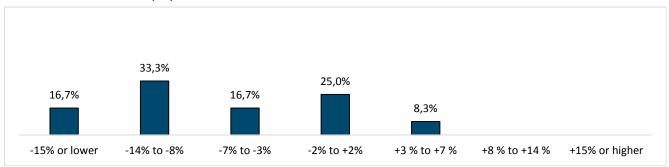
Banks with 1 to 49 employees



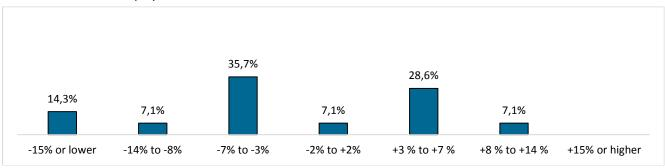


14b. Expected change in non-wage costs

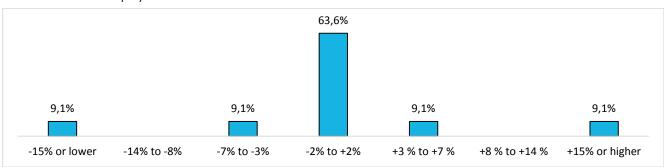
Banks with 200 or more employees

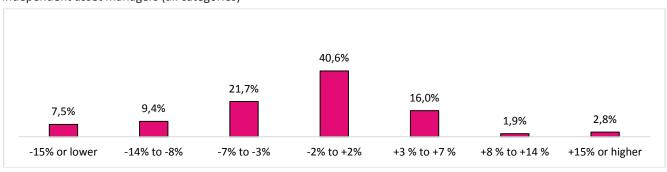


Banks with 50 to 199 employees



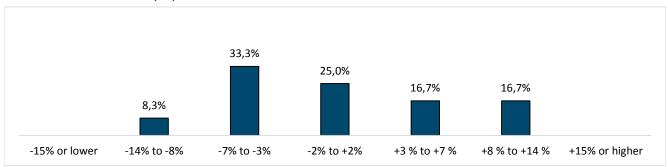
Banks with 1 to 49 employees



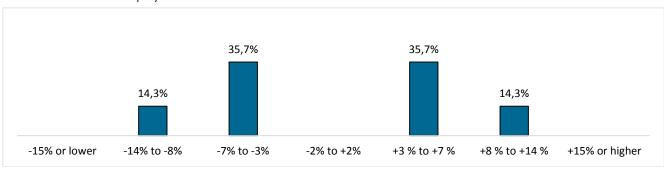


15. Expected change in general expenses (excluding wages)

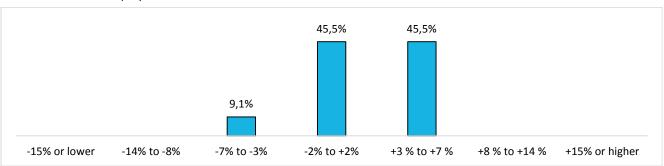
Banks with 200 or more employees

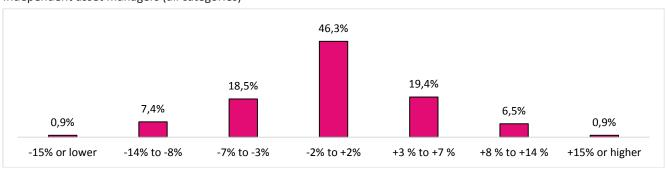


Banks with 50 to 199 employees



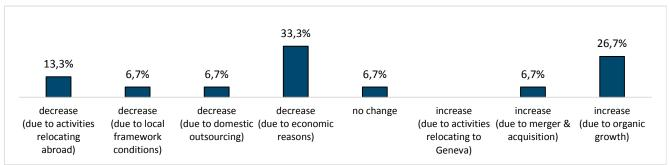
Banks with 1 to 49 employees



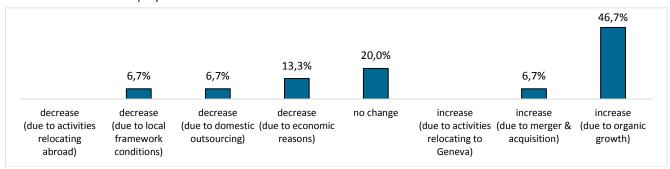


16. Expected change in number of employees

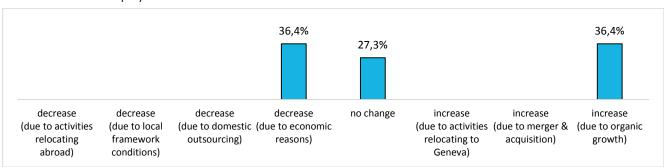
Banks with 200 or more employees

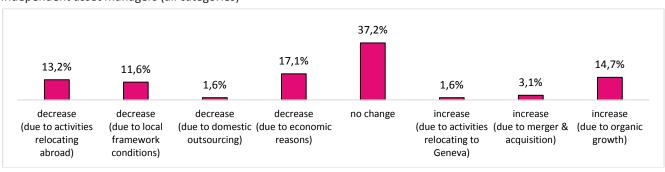


Banks with 50 to 199 employees



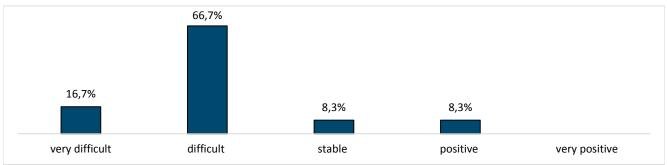
Banks with 1 to 49 employees



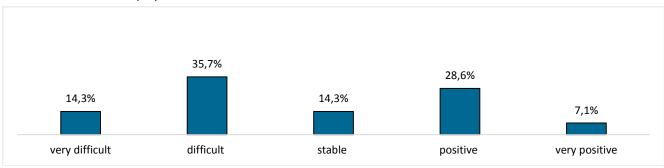


17. For your company, 2016 overall is likely to be

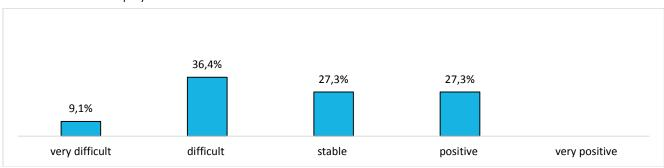
Banks with 200 or more employees

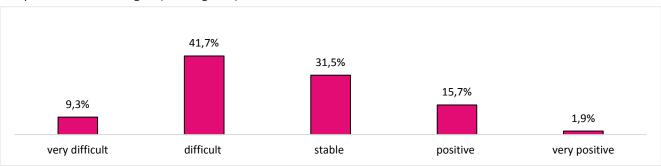


Banks with 50 to 199 employees



Banks with 1 to 49 employees

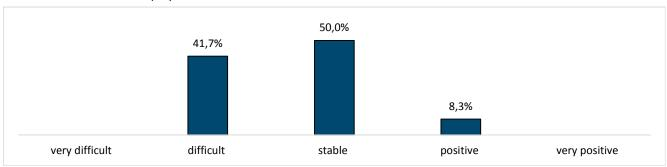




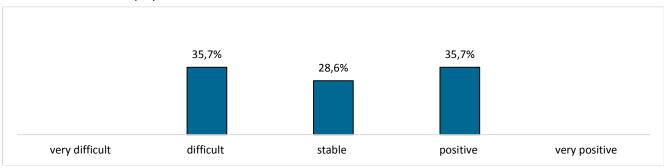
Outlook for 2017

18. For your company, the year 2017 is likely to be

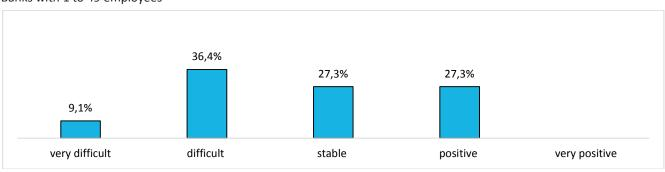
Banks with 200 or more employees

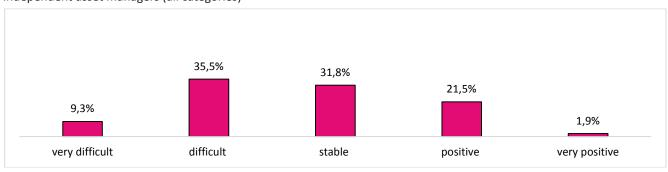


Banks with 50 to 199 employees



Banks with 1 to 49 employees

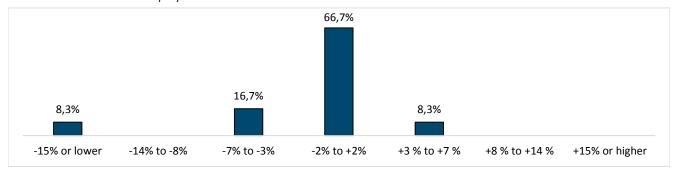




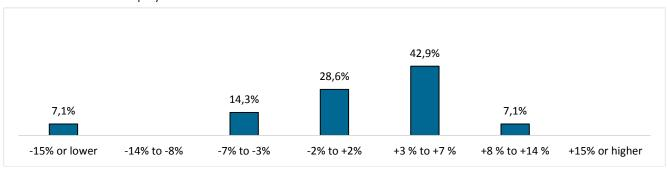
Outlook for 2017

19. Expected change in net profit, 2017 vs. 2016

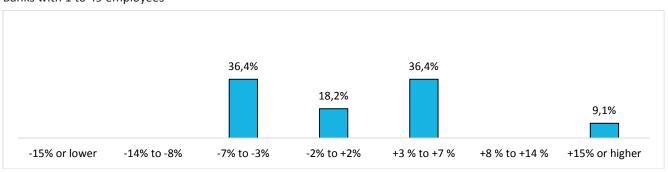
Banks with 200 or more employees

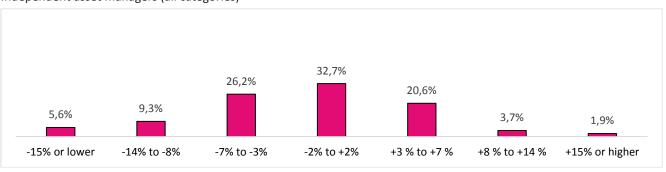


Banks with 50 to 199 employees



Banks with 1 to 49 employees

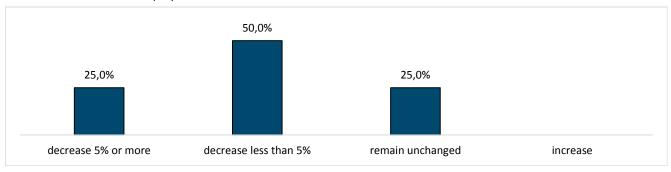




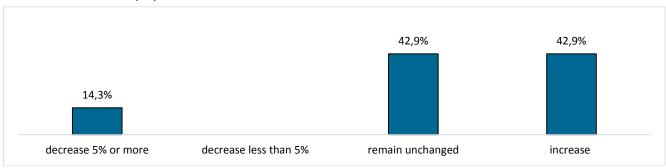
Outlook for 2017

20. In 2017, your expect the number of employees in Geneva to

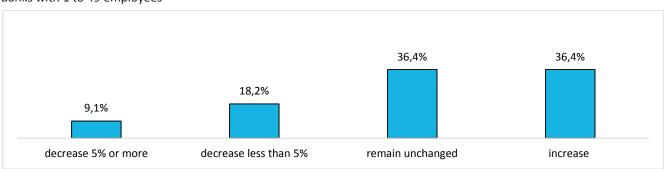
Banks with 200 or more employees

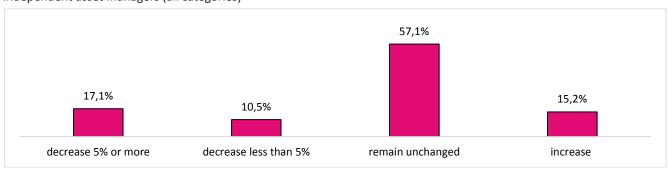


Banks with 50 to 199 employees



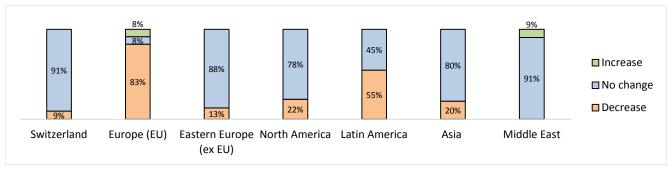
Banks with 1 to 49 employees



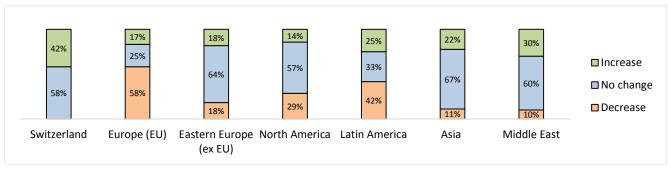


21. In 2015, the attractiveness of the Geneva financial center for your clients from

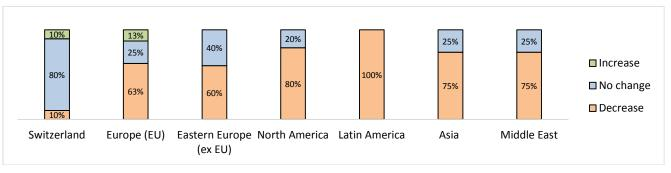
Banks with 200 or more employees

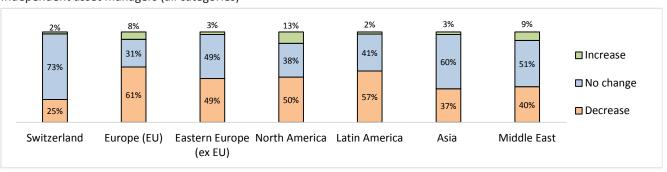


Banks with 50 to 199 employees



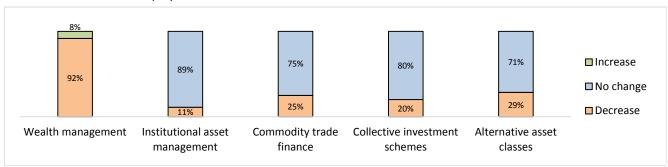
Banks with 1 to 49 employees



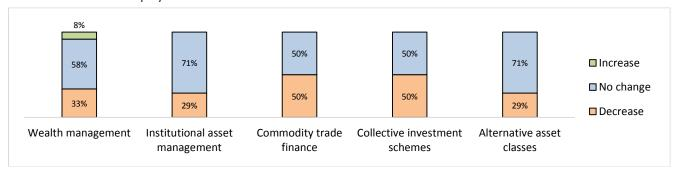


22. In 2015, the attractiveness of the Geneva financial center for the following activities

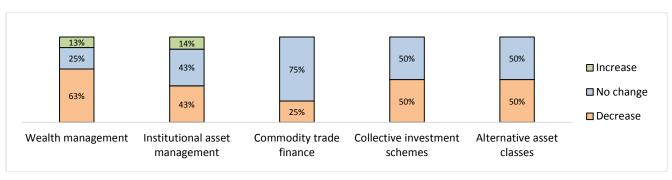
Banks with 200 or more employees

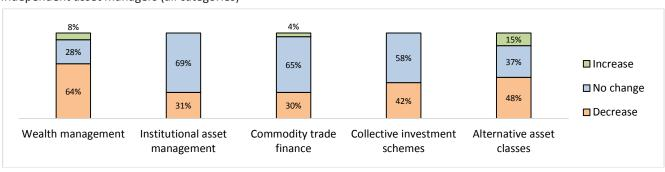


Banks with 50 to 199 employees



Banks with 1 to 49 employees

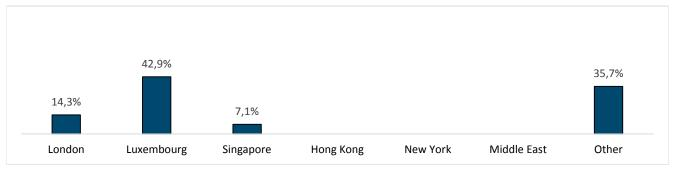




23. If you relocated activities away from Geneva, which of the following financial centers would you consider moving to?

(max. 2 answers)

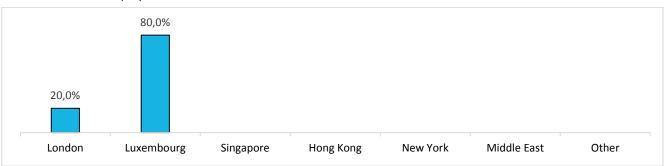
Banks with 200 or more employees

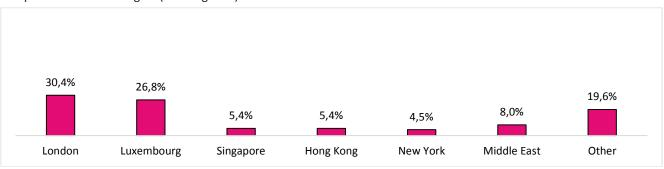


Banks with 50 to 199 employees



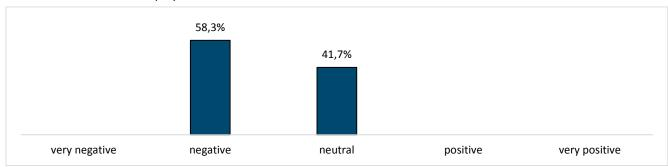
Banks with 1 to 49 employees



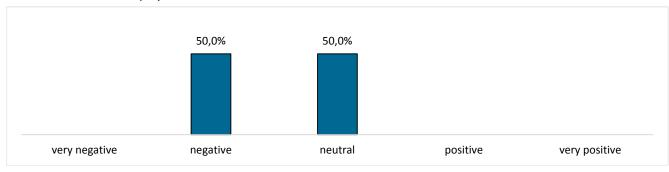


24. What impact do you expect the new standard for automatic exchange of information to have on your company?

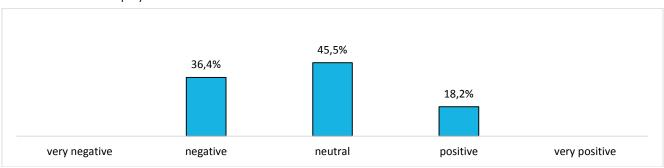
Banks with 200 or more employees

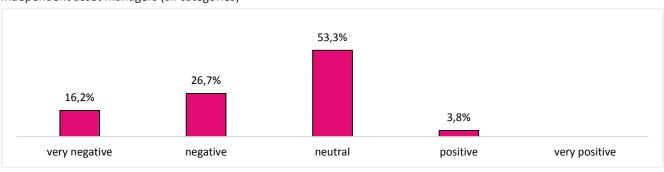


Banks with 50 to 199 employees



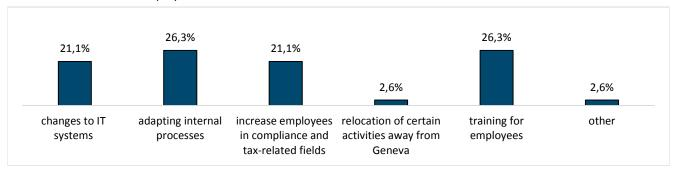
Banks with 1 to 49 employees



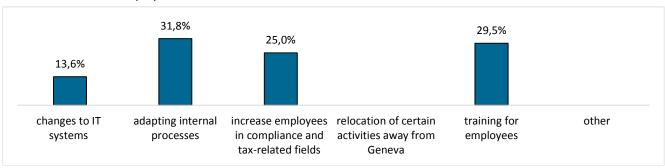


25. What practical consequences would automatic exchange of information have on your company? (more than one answer possible)

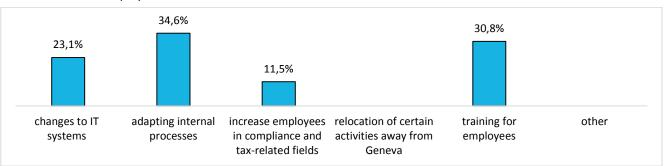
Banks with 200 or more employees

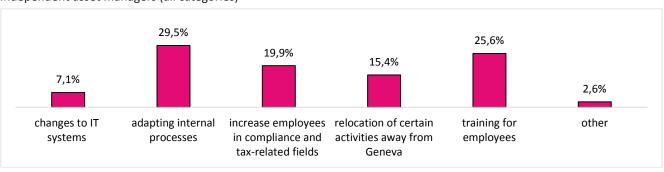


Banks with 50 to 199 employees



Banks with 1 to 49 employees

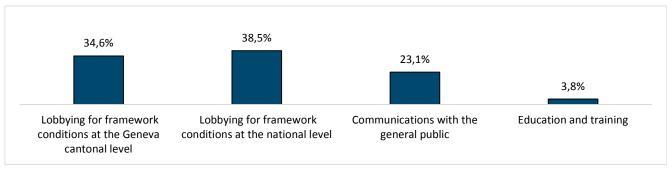




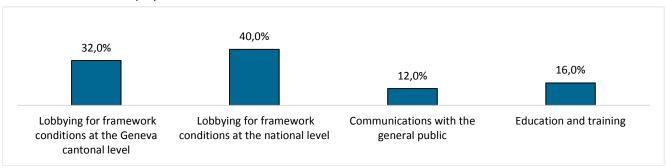
26. In your opinion, which of the following areas for action should the Geneva Financial Center prioritize?

(more than one answer possible)

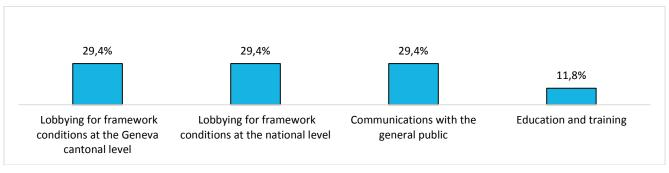
Banks with 200 or more employees

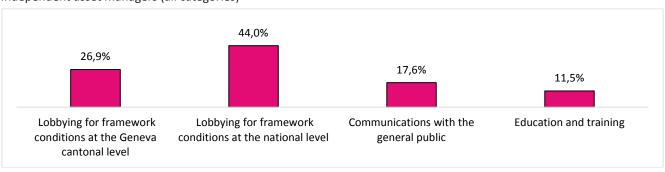


Banks with 50 to 199 employees



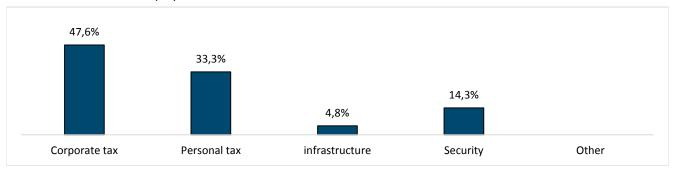
Banks with 1 to 49 employees



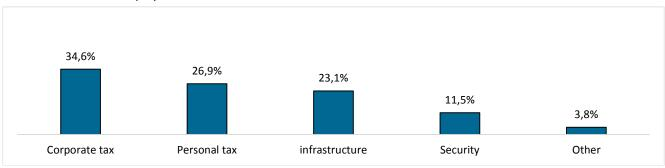


27. Areas to prioritize at the Geneva cantonal level (more than one answer possible)

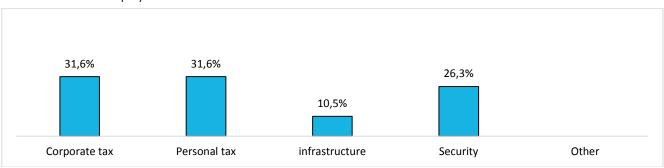
Banks with 200 or more employees

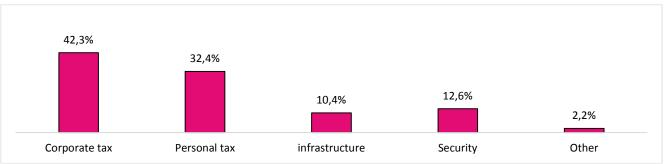


Banks with 50 to 199 employees



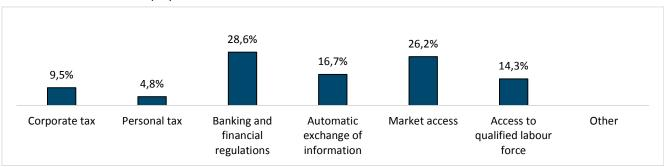
Banks with 1 to 49 employees



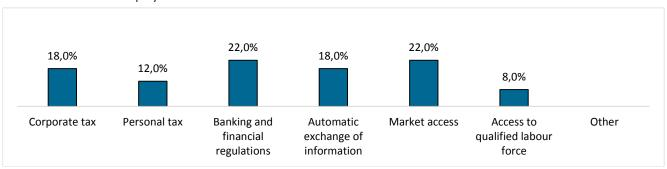


28. Areas to prioritize at the national level (more than one answer possible)

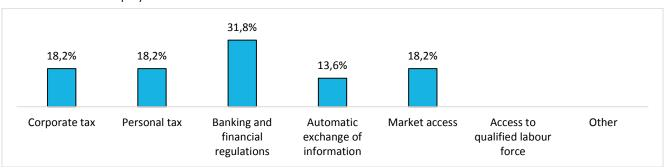
Banks with 200 or more employees

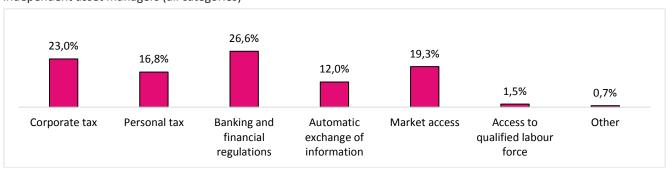


Banks with 50 to 199 employees



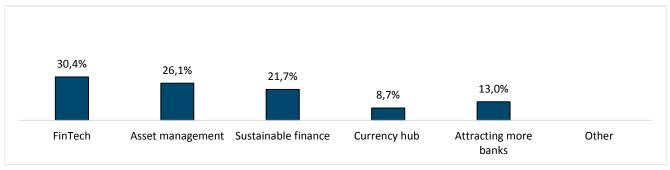
Banks with 1 to 49 employees



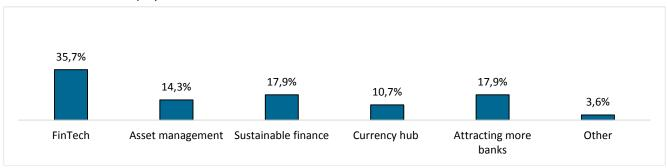


29. Which others areas for action should the Geneva Financial Center also prioritize? (more than one answer possible)

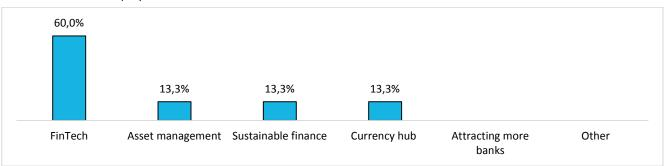
Banks with 200 or more employees

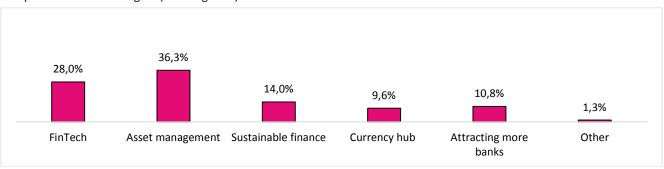


Banks with 50 to 199 employees



Banks with 1 to 49 employees





Imprint


Edition: Geneva Financial Center

Graphic design: François Dumas, DREAMaxes, Geneva

English translation : Viviane Lowe Translation + Training, Versoix

Printing: Imprimerie Lenzi, Geneva

The Economic survey is available in English and in French at www.geneve-finance.ch © October 2016 Geneva Financial Center



Geneva Financial Center

Chemin Rieu 17 CH - 1208 Genève

T +41 (0)22 849 19 19 F +41 (0)22 849 19 20

www.geneve-finance.ch info@geneve-finance.ch